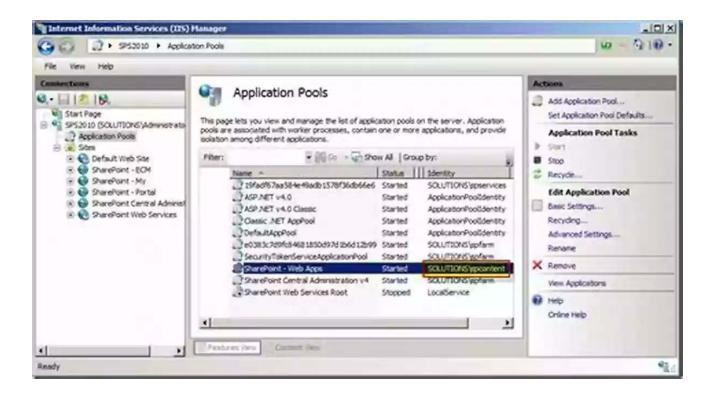
Discover How to Optimize SharePoint 2013 Application Pools and Solutions in Just a Few Simple Steps



Are you a SharePoint enthusiast eager to enhance the performance and efficiency of your SharePoint 2013 environment? Look no further! In this article, we will delve into the world of optimizing SharePoint 2013 application pools and solutions, providing you with valuable insights and tips to elevate your SharePoint experience.

The Importance of Optimizing SharePoint 2013 Application Pools

As SharePoint becomes more widely used, it is essential to ensure that your application pools are configured optimally to handle the increasing demands of your organization. Application pools in SharePoint 2013 are responsible for managing the processing of web applications, services, and solutions. By

optimizing these application pools, you can significantly improve the performance, scalability, and overall user experience within your SharePoint environment.



Optimizing SharePoint 2013: Application Pools (SharePoint 2013 Solution Series Book 13)

by Steven Mann(Kindle Edition)

★★★★★ 5 out of 5

Language : English

File size : 813 KB

Text-to-Speech : Enabled

Screen Reader : Supported

Enhanced typesetting : Enabled

Print length : 18 pages



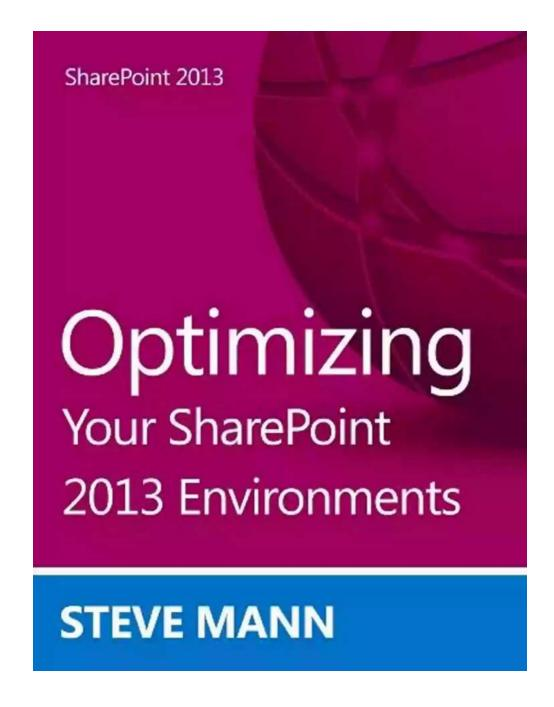
: Enabled

Let's dive into some key steps that can help you optimize your SharePoint 2013 application pools:

1. Analyze and Monitor Performance

Lending

Before implementing any optimization strategies, it is crucial to analyze and monitor the performance of your SharePoint 2013 application pools. This will help you identify any bottlenecks or performance issues. Use SharePoint monitoring tools to gather data on CPU usage, memory consumption, and request processing times. By understanding the performance metrics, you can make informed decisions and identify areas that require improvement.



2. Fine-tune Application Pool Configuration

The next important step is to fine-tune the configuration settings of your application pools. SharePoint 2013 offers various parameters that can be adjusted to optimize performance. Start by reviewing the maximum number of worker processes. Increasing this value can help distribute the workload and

improve throughput. Additionally, consider modifying the recycling settings to prevent frequent restarts that might negatively impact performance.

3. Load Balancing and Scalability

In highly demanding SharePoint environments, load balancing and scalability play a vital role in optimizing application pools. By distributing the load across multiple servers, you can ensure that no single server is overwhelmed with requests. Implementing a load balancer allows for higher availability and improved performance. Additionally, consider vertical and horizontal scaling options to accommodate future growth and scalability needs.

4. Efficient Solution Deployment

SharePoint 2013 solutions are an essential aspect of customization and business process automation. However, poorly optimized solutions can negatively impact performance. Ensure that only necessary and efficient solutions are deployed in your SharePoint environment. Regularly review and remove any unused or redundant solutions to keep your environment lean and optimized. It is also recommended to leverage SharePoint's built-in solution validation tools to identify any potential issues before deploying solutions.

5. Utilize Compression and Caching

Enabling compression and caching in SharePoint 2013 can significantly enhance performance. By compressing page output, you can reduce the amount of data transmitted between the server and clients, resulting in faster page load times. Caching common resources such as CSS files, JavaScript files, and images can also greatly improve performance and decrease server load. Leverage SharePoint's built-in features, like SharePoint Variations, to store cached resources at the appropriate level in your SharePoint farm.

6. Regular Maintenance and Updates

Regular maintenance and updates are critical to ensure the smooth functioning of your SharePoint 2013 application pools. Apply the latest SharePoint patches, service packs, and cumulative updates to benefit from bug fixes, performance improvements, and new features. Regularly review and analyze your application pools' performance to identify any potential bottlenecks or areas in need of further optimization.

Optimizing SharePoint 2013 application pools and solutions is essential for maintaining a high-performing and efficient SharePoint environment. By following the steps outlined in this article, you can significantly improve performance, scalability, and user experience within your SharePoint 2013 deployment. Remember to continually monitor and analyze your environment to evaluate the effectiveness of your optimization strategies and make further refinements where necessary.

Are you ready to take your SharePoint 2013 environment to the next level? Start optimizing your application pools and solutions today and unlock the true potential of SharePoint!



Optimizing SharePoint 2013: Application Pools (SharePoint 2013 Solution Series Book 13)

by Steven Mann(Kindle Edition)

 $\bigstar \bigstar \bigstar \bigstar 5$ out of 5


Language : English
File size : 813 KB
Text-to-Speech : Enabled
Screen Reader : Supported
Enhanced typesetting : Enabled
Print length : 18 pages
Lending : Enabled

SharePoint 2013 is very robust and powerful. All of this robustness and power comes with a price: resources. If you have twenty available servers and can scale-out like crazy, you shouldn't have any problems. However, most of us don't have that many servers at our disposal; especially for QA and development environments.

Therefore, it is important to tweak and configure SharePoint 2013 such that you get the performance and functionality without utilizing too many resources.


This guide explores various areas and options for both Web and Service Application Application Pools such that minimal resource usage is achieved in both Development/QA environments as well as Production.

Check out the other optimization areas in Steve's solution series or get them all together in Optimizing Your SharePoint 2013 Environments.



The Secrets of Chaplaincy: Unveiling the Pastoral Theology of Inquiry Haworth

Chaplaincy is a field that encompasses deep empathy, understanding, and spirituality. It is a profession where individuals provide spiritual care and support to those in...




Animales Wordbooks: Libros de Palabras para los Amantes de los Animales

Si eres un amante de los animales como yo, entonces seguramente entenderás la fascinación que sentimos hacia estas increíbles criaturas. Ya sea que se trate de majestuosos...



Let's Learn Russian: Unlocking the Mysteries of the Cyrillic Script

Are you ready to embark on a linguistic adventure? Have you ever been curious about the beautiful Russian language? Look no further - this article is your...



The Incredible Adventures of Tap It Tad: Collins Big Cat Phonics For Letters And Sounds

Welcome to the enchanting world of phonics where learning to read becomes a captivating journey! In this article, we will explore the marvelous educational resource,...



Schoolla Escuela Wordbookslibros De Palabras - Unlocking the Power of Words!

Growing up, one of the most significant milestones in a child's life is learning how to read. It opens up a whole new world of possibilities, imagination, and knowledge. A...



15 Exciting Fun Facts About Canada for Curious Kids

Canada, the second-largest country in the world, is famous for its stunning landscapes, diverse wildlife, and friendly people. As children, it's essential to...



What Did He Say? Unraveling the Mystery Behind His Words

Have you ever found yourself struggling to understand what someone really meant when they said something? Communication can often be clouded with ambiguity, leaving us...



A Delicious Journey through Foodla Comida Wordbookslibros De Palabras

Welcome to the world of Foodla Comida Wordbookslibros De Palabras, where colorful illustrations and engaging words come together to create a delightful learning...