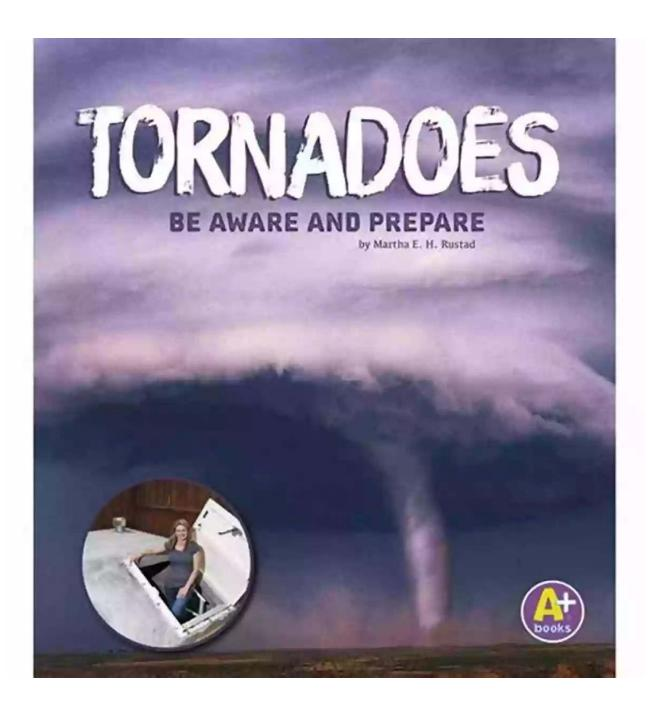
Hurricanes: Be Aware and Prepare - Weather Aware




With the increase in extreme weather events around the world, it has become crucial for individuals and communities to be aware and prepared for natural disasters such as hurricanes. These powerful storms can cause widespread devastation, resulting in the loss of lives and destruction of property. By staying

informed and taking necessary precautions, we can minimize the risks associated with hurricanes. In this article, we will delve deeper into the topic of hurricanes, providing valuable information and practical tips to help you be weather aware and prepared.

Understanding Hurricanes

Hurricanes are massive, rotating storms that form over warm ocean waters. They are characterized by strong winds, heavy rainfall, and storm surge, making them one of the most destructive weather phenomena. Hurricanes typically develop in tropical and subtropical regions, where warm sea surface temperatures provide the energy needed for their formation and intensification.



Hurricanes: Be Aware and Prepare (Weather

Aware) by Julie Case(Kindle Edition)

★ ★ ★ ★ 4.8 out of 5

Language: English
File size: 43558 KB
Print length: 32 pages



The life cycle of a hurricane consists of several stages, starting from a tropical disturbance and progressing into a tropical depression, tropical storm, and eventually a hurricane. The intensity and trajectory of hurricanes are monitored and predicted by meteorologists using advanced tracking systems.

The Atlantic hurricane season, which runs from June 1st to November 30th, is the period when hurricanes are most likely to occur. During this time, it is crucial to stay vigilant and be well-prepared.

Preparing for a Hurricane

Being prepared is the key to minimizing the impacts of a hurricane. Here are some essential steps you can take:

1. Create an Emergency Plan

Develop a comprehensive emergency plan for your family or community. This plan should include evacuation routes, communication strategies, and a designated meeting point. Ensure that everyone understands their roles and responsibilities during an emergency.

2. Assemble an Emergency Kit

Put together a well-stocked emergency kit that includes essential supplies such as non-perishable food, drinking water, medications, first aid kit, flashlights, batteries, and a battery-operated radio. Keep this kit in a designated spot and ensure it is easily accessible.

3. Secure your Property

Inspect your property for vulnerable areas and reinforce them if necessary. Trim trees and shrubs, secure loose outdoor items, and install storm shutters or plywood to protect windows. Consider investing in a generator to ensure a backup power supply during outages.

4. Stay Informed

Stay tuned to your local news and weather updates to stay informed about the hurricane's progress. Listen to the advice given by authorities and follow evacuation orders if necessary. Utilize smartphone apps, social media, and emergency alert systems to receive real-time information.

5. Review Insurance Coverage

Review your insurance policies to ensure you have adequate coverage for hurricanes and natural disasters. If needed, consult with your insurance provider to make any necessary adjustments or additions to your policies.

During a Hurricane

As a hurricane approaches, it is crucial to prioritize safety. Here are some important actions to take:

1. Evacuate when Advised

If evacuation orders are issued, promptly follow them and move to a safe location. Do not underestimate the power and destructive potential of hurricanes. Your safety and the safety of your loved ones should be the top priority.

2. Stay Indoors

If evacuation is not necessary, seek shelter indoors. Stay away from windows, doors, and any areas that may be vulnerable to flying debris. During the storm, avoid using electrical appliances or running water to reduce the risk of electric shock.

3. Be Cautious of Storm Surge

Pay attention to storm surge warnings. This is the rise in sea level caused by the hurricane's strong winds and low atmospheric pressure. Storm surge can result in severe coastal flooding, endangering lives and property.

4. Report Any Emergencies

If you witness any emergencies or require assistance, promptly contact the local authorities or emergency services. Clear communication is essential during a hurricane to ensure prompt response and support for those in need.

After a Hurricane

Even after the hurricane has passed, caution and preparedness are still necessary. Here's what you should do:

1. Assess the Damage

Once it is safe to do so, assess the damage to your property. Take photographs or videos for insurance purposes, making sure to document any destruction or structural issues.

2. Avoid Hazards

Stay clear of downed power lines, flooded areas, or any other potential hazards. Be cautious when using generators and follow all safety guidelines to prevent carbon monoxide poisoning.

3. Contact your Insurance Provider

Contact your insurance provider as soon as possible to report the damage and initiate the claims process. Provide them with any necessary documentation and follow their instructions and guidance throughout the process.

4. Assist the Community

Offer support to your neighbors and community members who may be in need. Participate in post-hurricane recovery efforts, such as volunteering at shelters or donating essential supplies.

As hurricanes become increasingly frequent and severe, it is essential to be aware and prepared. By understanding the nature of hurricanes, creating emergency plans, and staying informed, we can significantly reduce the impacts of these powerful storms. Remember, your safety and the safety of those around

you should always be the top priority. So, let us be weather aware and prepared to face any impending hurricanes.



Hurricanes: Be Aware and Prepare (Weather


Aware) by Julie Case(Kindle Edition)

★ ★ ★ ★ 4.8 out of 5

Language: English
File size: 43558 KB
Print length: 32 pages




Rain falls in sheets. The wind howls, bends trees, and tosses objects through the air. Is it a hurricane? How do you know? And how can you prepare for what's to come? Hurricanes: Be Aware and Prepare has the answers.



The Secrets of Chaplaincy: Unveiling the Pastoral Theology of Inquiry Haworth

Chaplaincy is a field that encompasses deep empathy, understanding, and spirituality. It is a profession where individuals provide spiritual care and support to those in...



Animales Wordbooks: Libros de Palabras para los Amantes de los Animales

Si eres un amante de los animales como yo, entonces seguramente entenderás la fascinación que sentimos hacia estas increíbles criaturas. Ya sea que se trate de majestuosos...





Let's Learn Russian: Unlocking the Mysteries of the Cyrillic Script

Are you ready to embark on a linguistic adventure? Have you ever been curious about the beautiful Russian language? Look no further - this article is your...



The Incredible Adventures of Tap It Tad: Collins Big Cat Phonics For Letters And Sounds

Welcome to the enchanting world of phonics where learning to read becomes a captivating journey! In this article, we will explore the marvelous educational resource,...



Schoolla Escuela Wordbookslibros De Palabras - Unlocking the Power of Words!

Growing up, one of the most significant milestones in a child's life is learning how to read. It opens up a whole new world of possibilities, imagination, and knowledge. A...



15 Exciting Fun Facts About Canada for Curious Kids

Canada, the second-largest country in the world, is famous for its stunning landscapes, diverse wildlife, and friendly people. As children, it's essential to...



What Did He Say? Unraveling the Mystery Behind His Words

Have you ever found yourself struggling to understand what someone really meant when they said something? Communication can often be clouded with ambiguity, leaving us...



A Delicious Journey through Foodla Comida Wordbookslibros De Palabras

Welcome to the world of Foodla Comida Wordbookslibros De Palabras, where colorful illustrations and engaging words come together to create a delightful learning...