
# Ice Cream Grow Your Own Ingredients - The Ultimate Guide

Do you love ice cream? Imagine being able to make your own ice cream using ingredients grown right in your own garden! Growing your own ingredients for ice cream is not only fun and rewarding, but it also allows you to have full control over the flavors and quality of your frozen treats. In this ultimate guide, we will explore various herbs, fruits, and nuts that you can grow to create the most delicious ice cream flavors imaginable!

### The Benefits of Growing Your Own Ice Cream Ingredients

Growing your own ingredients for ice cream brings several benefits. Firstly, it allows you to have access to fresh, organic produce right at your doorstep. By growing your own fruits, herbs, and nuts, you ensure that no harmful pesticides or chemicals are used in the cultivation process. This guarantees a healthier and more flavorful ice cream experience for you and your loved ones.

Secondly, growing your ice cream ingredients offers you a wide variety of flavors and combinations that may not be easily available in stores. You can experiment with unique herb-infused ice creams or create custom fruit blends that cater to your personal preferences. Plus, you can grow exotic fruits that might be expensive or hard to find in your local markets.



## Ice Cream!: Grow Your Own Ingredients

by Cassie Liversidge(Kindle Edition)

★ ★ ★ ★ 4.7 out of 5
Language : English
File size : 16329 KB
Text-to-Speech : Enabled
Enhanced typesetting : Enabled

Word Wise : Enabled
Print length : 104 pages
Lending : Enabled
Screen Reader : Supported



Finally, growing your own ice cream ingredients is a fun and educational activity that can be enjoyed by the whole family. It provides a great opportunity to teach your children about gardening, cultivation, and the importance of self-sufficiency. Plus, they will be thrilled to see the fruits of their labor turn into delicious ice cream treats!

### **Essential Ingredients for Your Ice Cream Garden**

Now that you understand the benefits, let's dive into the essential ingredients you should grow in your ice cream garden:

#### 1. Mint

No ice cream garden is complete without fresh mint. This aromatic herb adds a refreshing and cooling taste to your ice cream. Simply pluck a few leaves, chop them finely, and fold them into your ice cream base. You can also infuse milk or cream with mint leaves before making your ice cream for an intensified flavor.

#### 2. Vanilla

Vanilla is a classic ice cream flavor, and nothing beats the taste of homemade vanilla ice cream. While it takes some patience to grow vanilla beans, the reward is worth it. The rich and complex flavors of homemade vanilla ice cream will exceed anything you can buy from the store.

#### 3. Strawberries

Imagine the delight of using freshly picked, sun-ripened strawberries in your ice cream. These juicy red berries bring a burst of sweetness and vibrant color to your dessert. Plant strawberry plants in your garden, or if space is limited, opt for hanging baskets or containers.

#### 4. Blueberries

Blueberries are packed with antioxidants and have a sweet and tangy taste that works wonders in ice cream. These small fruits are easy to grow and can be added directly to your ice cream base or swirled in as a delicious fruity ripple.

#### 5. Peaches

Do you love peach-flavored ice cream? Growing your own peach tree allows you to create the most flavorful and aromatic peach ice cream possible. Choose a variety suitable for your climate zone, and with proper care, you will be rewarded with sweet, juicy peaches that will elevate your frozen treats.

#### 6. Almonds

Almonds are not only a nutritious snack but can also bring an exciting crunch to your ice cream. Grow your own almond tree and harvest the nuts when they are ripe. Roast them and crush them into small pieces to use as a topping or fold them into your ice cream for a delightful texture.

These are just a few examples of the many ingredients you can grow in your ice cream garden. Don't be afraid to experiment with different flavors and combinations. The possibilities are endless!

### **Tips for Growing Your Ice Cream Ingredients**

While growing your own ice cream ingredients is a rewarding experience, it requires proper planning and care. Here are some tips to help you get started:

### 1. Choose the Right Location

Ensure that your ice cream garden receives adequate sunlight throughout the day. Most fruit-bearing plants require at least 6-8 hours of direct sunlight for optimal growth and fruit production.

### 2. Soil Preparation

Invest in good quality organic soil and enrich it with compost or aged manure. The soil should have proper drainage to prevent waterlogging, which can be detrimental to the plants' health.

### 3. Watering

Most ice cream ingredients thrive in moist soil, so ensure regular watering. However, be cautious not to overwater, as it can lead to root rot. Mulching around the base of the plants can help retain soil moisture.

### 4. Pruning and Harvesting


Regularly prune your plants to promote healthy growth and remove any diseased or dead parts. Harvest the fruits or herbs when they are fully ripe for the best flavor. Herbs can be harvested throughout the growing season, while fruits have specific ripening times.

#### 5. Pest Control

Protect your ice cream garden from pests and diseases by using organic pest control methods. Neem oil, homemade sprays, and companion planting are effective ways to keep your plants healthy without resorting to harmful chemicals.

Growing your own ingredients for ice cream is a delightful and rewarding journey. It allows you to create unique flavors, ensures the use of fresh and organic produce, and offers a fun activity for the whole family. So why not take a step

towards having your very own ice cream garden? Start small, experiment with different varieties, and watch as your garden blossoms into a haven for delicious frozen treats!



### Ice Cream!: Grow Your Own Ingredients

by Cassie Liversidge(Kindle Edition)

↑ ↑ ↑ ↑ ↑ 4.7 out of 5

Language : English

File size : 16329 KB

Text-to-Speech : Enabled

Enhanced typesetting : Enabled

Word Wise : Enabled

Print length : 104 pages


Lending : Enabled

Screen Reader : Supported



Ice cream is the most popular dessert across the globe, and now kids can learn how to make their very own ice cream with this step-by-step guide. Master gardener Cassie Liversidge's cutout art accompanies simple, easy-to-understand instructions for planting and growing mint, strawberries, and blueberries?all important ingredients you need for different ice cream flavors. Even kids who have never met a weed can tackle this project! Parents will appreciate reminders to wait patiently and handle buds and flowers gently; kids will love the jokes scattered throughout the book. (What did one strawberry say to the other strawberry? Look at the jam you've gotten us into!) Budding chefs will love following this easy guide and will take pride in each step of the culinary process, from planting strawberry seeds to serving a delicious dessert!Ice Cream! is part gardening book and part cookbook and is sure to delight young gardeners and cooks. This is the perfect springtime gift for food-loving children. And as a bonus,

watching strawberries and blueberries grow from seeds and learning how to cook is the perfect way to get kids to appreciate their fruit!



## The Secrets of Chaplaincy: Unveiling the Pastoral Theology of Inquiry Haworth

Chaplaincy is a field that encompasses deep empathy, understanding, and spirituality. It is a profession where individuals provide spiritual care and support to those in...



## Animales Wordbooks: Libros de Palabras para los Amantes de los Animales

Si eres un amante de los animales como yo, entonces seguramente entenderás la fascinación que sentimos hacia estas increíbles criaturas. Ya sea que se trate de majestuosos...



# Let's Learn Russian: Unlocking the Mysteries of the Cyrillic Script

Are you ready to embark on a linguistic adventure? Have you ever been curious about the beautiful Russian language? Look no further - this article is your...



# The Incredible Adventures of Tap It Tad: Collins Big Cat Phonics For Letters And Sounds

Welcome to the enchanting world of phonics where learning to read becomes a captivating journey! In this article, we will explore the marvelous educational resource,...



## Schoolla Escuela Wordbookslibros De Palabras - Unlocking the Power of Words!

Growing up, one of the most significant milestones in a child's life is learning how to read. It opens up a whole new world of possibilities, imagination, and knowledge. A...



## 15 Exciting Fun Facts About Canada for Curious Kids

Canada, the second-largest country in the world, is famous for its stunning landscapes, diverse wildlife, and friendly people. As children, it's essential to...



## What Did He Say? Unraveling the Mystery Behind His Words

Have you ever found yourself struggling to understand what someone really meant when they said something? Communication can often be clouded with ambiguity, leaving us...



## A Delicious Journey through Foodla Comida Wordbookslibros De Palabras

Welcome to the world of Foodla Comida Wordbookslibros De Palabras, where colorful illustrations and engaging words come together to create a delightful learning...