

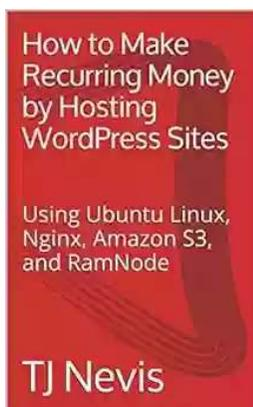
# Make Recurring Money By Hosting WordPress Sites - The Ultimate Guide

Are you looking for a way to generate passive income? Have you considered hosting WordPress sites as a means to make recurring money? If so, you've come to the right place! In this comprehensive guide, we will walk you through the steps to set up your own WordPress hosting business and start earning passive income today.

## Why Choose WordPress Hosting?

WordPress is the most popular content management system (CMS) in the world, powering more than 35% of all websites on the internet. From personal blogs to e-commerce stores, WordPress offers a versatile platform for individuals and businesses to create and manage their online presence.

With its widespread usage, there is a constant demand for WordPress hosting services. As a web host, you can tap into this ever-growing market and provide a valuable service to website owners.



## How to Make Recurring Money by Hosting WordPress Sites: Using Ubuntu Linux, Nginx, Amazon S3, and RamNode by TJ Nevis(Kindle Edition)

★★★★★ 5 out of 5

Language	: English
File size	: 2660 KB
Text-to-Speech	: Enabled
Screen Reader	: Supported
Enhanced typesetting	: Enabled
Print length	: 77 pages
Lending	: Enabled



## **Step 1: Setting up Your Hosting Infrastructure**

The first step to starting your WordPress hosting business is to set up your hosting infrastructure. This involves obtaining servers, configuring them, and ensuring reliable network connectivity.

To begin, you can choose between two options:

1. Setting up your own physical servers: This option requires more initial investment but gives you complete control over your infrastructure.
2. Using a cloud-based hosting provider: This option offers scalability and flexibility at a lower cost, perfect for beginners.

Regardless of the option you choose, make sure to configure your servers with optimized settings for WordPress hosting, such as caching mechanisms and security measures.

## **Step 2: Install and Configure a Control Panel**

Once your hosting infrastructure is ready, the next step is to install and configure a control panel. A control panel allows you to manage your hosting environment efficiently and enables your customers to manage their WordPress sites with ease.

Many hosting providers use cPanel, a popular and user-friendly control panel. However, you can explore other options such as Plesk or DirectAdmin based on your preferences.

## **Step 3: Create Hosting Plans and Pricing**

The success of your WordPress hosting business depends on offering competitive and attractive hosting plans. Take some time to research the market and identify the needs of potential customers.

Create different hosting plans with varying features and prices to cater to different customer segments. For example, consider offering shared hosting, virtual private servers (VPS), and dedicated servers.

Ensure that your pricing is competitive while allowing you to make a profit. Offering discounts or additional perks like free SSL certificates can help attract and retain customers.

#### **Step 4: Set Up a Billing System**

To efficiently manage recurring payments from your customers, you need to set up a billing system. This system should handle the creation of invoices, online payments, and subscription management.

Popular billing solutions like WHMCS or HostBill offer robust features specifically designed for hosting businesses. They integrate with control panels and automate billing processes, making your life much easier.

#### **Step 5: Promote and Market Your Services**

Now that your WordPress hosting business is set up, it's time to promote and market your services effectively. A few strategies to consider include:

- Creating a professional website that showcases your offerings and attracts potential customers.
- Optimizing your website for search engines to improve your rankings and visibility.

- Utilizing social media platforms to engage with your target audience and share valuable content.
- Partnering with web developers or agencies who can refer clients to your hosting business.
- Running targeted online advertising campaigns to reach a wider audience.

## **Step 6: Deliver Exceptional Support**

Providing exceptional support is crucial for retaining customers and building a good reputation in the hosting industry. Make sure you have a reliable support system in place, including email, live chat, and phone support.

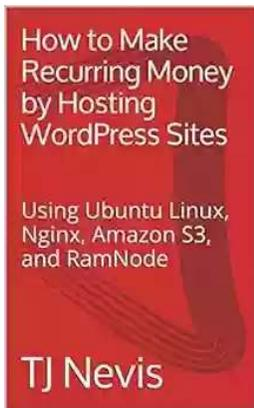
Respond to customer inquiries promptly and resolve any issues they may encounter. Going the extra mile with exceptional support can turn satisfied customers into loyal, long-term clients.

## **Step 7: Continuously Improve and Expand**

As with any business, it is essential to continuously improve your services and expand your offerings. Stay updated with the latest WordPress trends and technologies, and constantly optimize your infrastructure for better performance and security.

Consider offering additional services such as website migration, automated backups, or SSL certificate installations to increase your revenue streams.

By following these steps and investing your time and effort, you can create a successful WordPress hosting business that generates recurring income. Remember, offering high-quality service, competitive pricing, and exceptional support are the keys to attracting and retaining customers. Start your journey today and unlock the potential of hosting WordPress sites!



## How to Make Recurring Money by Hosting WordPress Sites: Using Ubuntu Linux, Nginx, Amazon S3, and RamNode by TJ Nevis(Kindle Edition)

★★★★★ 5 out of 5

Language : English  
File size : 2660 KB  
Text-to-Speech : Enabled  
Screen Reader : Supported  
Enhanced typesetting : Enabled  
Print length : 77 pages  
Lending : Enabled



### Want to make recurring passive income?

This book will teach you proven techniques on how to set up a client website on a virtual dedicated Linux server and how to provide premium features such as daily backups, at the lowest possible price for you, so you have the largest possible profit. You can also take these skills and instead of running a business hosting client websites, use them to host your own websites, saving you money!

I'm a firm believer that doing it yourself will not only save you money, but the skills you learn to build a server from scratch with the command line will open up new worlds for you and make it not such a scary vision to see a black screen with white text. If you already have experience with the command line, then you'll pick up on my techniques very quickly. If you have no experience with the command line, don't worry, you can follow along step by step. Commands and screenshots are included to provide clarity through each step. Each chapter also has a worksheet you can reference in the future.


## **DETAILS**

It's not completely necessary to have set up a server from scratch or to have worked with a virtual private server in the past. Having a will to learn and ask questions is all you need to be successful with this book. If you've never worked with WordPress, Nginx, or Ubuntu Linux, you will learn what you need to do to make recurring money in this book.

We will be covering specifically how to set up a Linux VPS from RamNode web hosting - quickly discussing why VPS is better than shared hosting - setting up the Ubuntu-specific packages using apt-get, and configuring Nginx, a MySQL database, and WordPress to get your first site up and running. Then we'll add multiple websites onto the same virtual machine, where your profit margin gets maximized if you choose to take these skills and run a business making recurring money. You can also take these skills to learn something new, or to host your own websites, whether they are WordPress-based or not!


## **AUTOMATION SCRIPT INCLUDED**

At the end of this course there is a script I've developed that does everything you'll learn, in about minute. You can quickly set up new sites just by running the script and answering a few questions. I highly suggest to learn the techniques before you take shortcuts, but you can always skip to the script – it's up to you!



## The Secrets of Chaplaincy: Unveiling the Pastoral Theology of Inquiry Haworth

Chaplaincy is a field that encompasses deep empathy, understanding, and spirituality. It is a profession where individuals provide spiritual care and support to those in...




## Animales Wordbooks: Libros de Palabras para los Amantes de los Animales

Si eres un amante de los animales como yo, entonces seguramente entenderás la fascinación que sentimos hacia estas increíbles criaturas. Ya sea que se trate de majestuosos...




## Let's Learn Russian: Unlocking the Mysteries of the Cyrillic Script

Are you ready to embark on a linguistic adventure? Have you ever been curious about the beautiful Russian language? Look no further - this article is your...



## The Incredible Adventures of Tap It Tad: Collins Big Cat Phonics For Letters And Sounds

Welcome to the enchanting world of phonics where learning to read becomes a captivating journey! In this article, we will explore the marvelous educational resource,...




## **Schoolla Escuela Wordbookslibros De Palabras - Unlocking the Power of Words!**

Growing up, one of the most significant milestones in a child's life is learning how to read. It opens up a whole new world of possibilities, imagination, and knowledge. A...



## **15 Exciting Fun Facts About Canada for Curious Kids**

Canada, the second-largest country in the world, is famous for its stunning landscapes, diverse wildlife, and friendly people. As children, it's essential to...



## **What Did He Say? Unraveling the Mystery Behind His Words**

Have you ever found yourself struggling to understand what someone really meant when they said something? Communication can often be clouded with ambiguity, leaving us...



## **A Delicious Journey through Foodla Comida Wordbookslibros De Palabras**

Welcome to the world of Foodla Comida Wordbookslibros De Palabras, where colorful illustrations and engaging words come together to create a delightful learning...