Moodle Learning Course Development: A Comprehensive Guide

In today's digital age, e-learning has become an increasingly popular way of acquiring new skills and knowledge. With the constant advancements in technology, various platforms have emerged to facilitate online learning, and one such platform is Moodle. If you are considering developing a Moodle learning course, this comprehensive guide will provide you with all the information you need to get started.

What is Moodle?

Moodle is an open-source learning management system (LMS) that allows educators to create and deliver online courses. It provides a flexible and interactive environment for learners to access course materials, participate in discussions, complete assignments, and engage in various learning activities. Moodle offers a range of features, including course management, assessments, and collaborative tools, making it a popular choice among educators and trainers worldwide.

Understanding Moodle Course Development

Moodle course development involves creating, organizing, and delivering educational content through the Moodle platform. It requires careful planning and execution to ensure an effective learning experience for students. Let's dive into the key steps involved in developing a Moodle course:

Moodle E-Learning Course Development: A definitive guide with instructional design



principles to build and deploy online learning courses, 5th Edition by William Rice(Kindle Edition)

★ ★ ★ ★ 5 out of 5
Language : English
Text-to-Speech : Enabled



1. Identify Course Objectives

Before jumping into content creation, it's crucial to clearly define your course objectives. What do you want your students to learn and achieve by the end of the course? Clearly outlining your objectives will guide you in selecting relevant content and designing appropriate assessments.

2. Create Course Structure

Organizing your course content is essential for a cohesive learning experience. Moodle provides a hierarchical structure with sections and topics, allowing you to arrange your course materials in a logical manner. Divide your course into modules or units, and categorize the content accordingly.

3. Develop Engaging Content

Content is the heart of any online course. Utilize various multimedia elements like videos, audio clips, images, and interactive presentations to make your course engaging and dynamic. Moodle supports embedding of multimedia content, allowing learners to interact with the material in a versatile way.

4. Implement Assessment Strategies

Assessments play a crucial role in measuring students' understanding and knowledge retention. Moodle offers various assessment features like quizzes, assignments, and grading tools. Create quizzes with different question types, design assignments to encourage critical thinking, and provide timely feedback to facilitate continuous learning.

5. Encourage Collaboration and Communication

Moodle provides numerous tools to facilitate collaboration and communication between students. Incorporate discussion forums, chat rooms, and group activities to promote interaction and exchange of ideas. Encouraging peer-to-peer learning and fostering an online community will enhance the overall learning experience.

6. Set Up Course Administration

Once your course content is ready, take some time to configure the administrative settings for your course. Customize the enrollment options, establish user roles and permissions, and set up grading criteria. Moodle offers extensive administrative capabilities to cater to the specific needs of your course.

Key Benefits of Moodle Learning Course Development

Moodle learning course development offers numerous benefits for both educators and learners. Let's explore some of the key advantages:

1. Flexibility and Accessibility

Moodle provides anytime, anywhere access to learning materials, allowing students to learn at their own pace. Whether it's a full-time student balancing coursework or a working professional seeking self-improvement, Moodle accommodates diverse learning needs.

2. Personalized Learning Experience

Moodle allows instructors to tailor the course content and activities to individual learners. By incorporating adaptive learning techniques, instructors can provide personalized feedback and resources to enhance the learning journey of each student.

3. Cost-Effective Solution

As an open-source platform, Moodle is a cost-effective solution for course development. It eliminates the need for expensive proprietary software, making it accessible to educators with limited budgets.

4. Continuous Learning and Improvement

Moodle offers detailed analytics and reporting features to track student progress and identify areas for improvement. Instructors can analyze assessment results, identify knowledge gaps, and adapt their teaching strategies accordingly.

Moodle learning course development provides an innovative and user-friendly platform for educators to deliver engaging and interactive online courses. By following the key steps outlined in this comprehensive guide, you can create an effective Moodle course that meets the specific needs of your learners. Embrace the opportunities that e-learning offers and empower your students with the knowledge and skills they need to succeed.



Moodle E-Learning Course Development: A definitive guide with instructional design principles to build and deploy online learning courses, 5th Edition by William Rice(Kindle Edition)

★ ★ ★ ★ 5 out of 5
Language : English
Text-to-Speech : Enabled



Develop online courses on the highly popular E-learning platform, Moodle, understanding the realities of today's expanded online instruction, particularly with blended synchronous and asynchronous delivery

Key Features

- Prepare a Moodle site for your courses
- Build course content to populate your courses
- Develop assessments, including auto-graded, teacher-graded, and collaborative assessments

Book Description

The open-source software Moodle enables educational institutions and training providers to build and deliver high-quality, flexible courses. Educators, course administrators, and instructional designers will benefit from learning how to use Moodle's capabilities and respond to increased demand for synchronous and asynchronous online courses.

This updated fifth edition combines principles of instructional design with practical instructions that align with current and evolving needs. It also provides important guidance for accreditation reviews. Designed with step-by-step explanations of essential concepts, practical examples, and useful guidance from the latest Moodle version, you'll learn how to determine the best way to set up the Moodle platform and then configure your courses to align with your overall goals and vision. You'll also understand how to add and incorporate each type of component that you will need to deliver content, conduct assessments, and manage student records.

By the end of this book, you will be able to build and deploy your educational program, include a full array of course content, build in live web meetings such as Zoom, incorporate self-graded assessments, automatically record mastery levels, and even generate certificates.

What you will learn

- Build courses that reflect current teaching practices, including hybrid with web conferencing
- Incorporate sound instructional design principles
- Understand how to prepare for accreditation reviews
- Streamline the flow of instruction and assessment
- Tie learning objectives to course content and assessments
- Build activities that engage students and speed up learning
- Incorporate functionality builders for more responsive and adaptive learning


Who This Book Is For

This book is for anyone who wants to get the best out of Moodle and develop useful courses. If you're a beginner, this book will be a helpful guide to understanding how the software works and exploring great ideas to start creating your first course. Experienced Moodle users will also find powerful insights and up-to-date content for developing successful educational courses in this book.

Table of Contents


- 1. A Guided Tour of Moodle
- 2. Installing Moodle On Your Server Versus Cloud Hosting
- 3. Configuring Your Site

- 4. Creating Categories and Courses
- Developing a Course Map to Manage Resources, Activities, and Conditional Access
- 6. Adding Resources
- 7. Adding Assignments, Lessons, Feedback, and Choice
- 8. Evaluating Students with Quizzes
- 9. Getting Social with Chats and Forums
- 10. Collaborating with Wikis and Glossaries
- 11. Running a Workshop
- 12. Managing Students Within A Course
- 13. Extending Your Course by Adding Blocks
- 14. Features for Teachers: Logs, Reports, Guides



The Secrets of Chaplaincy: Unveiling the Pastoral Theology of Inquiry Haworth

Chaplaincy is a field that encompasses deep empathy, understanding, and spirituality. It is a profession where individuals provide spiritual care and support to those in...



Animales Wordbooks: Libros de Palabras para los Amantes de los Animales

Si eres un amante de los animales como yo, entonces seguramente entenderás la fascinación que sentimos hacia estas increíbles criaturas. Ya sea que se trate de majestuosos...



Let's Learn Russian: Unlocking the Mysteries of the Cyrillic Script








The Incredible Adventures of Tap It Tad: Collins Big Cat Phonics For Letters And Sounds

Welcome to the enchanting world of phonics where learning to read becomes a captivating journey! In this article, we will explore the marvelous educational resource,...



Schoolla Escuela Wordbookslibros De Palabras - Unlocking the Power of Words!

Growing up, one of the most significant milestones in a child's life is learning how to read. It opens up a whole new world of possibilities, imagination, and knowledge. A...



15 Exciting Fun Facts About Canada for Curious Kids

Canada, the second-largest country in the world, is famous for its stunning landscapes, diverse wildlife, and friendly people. As children, it's essential to...



What Did He Say? Unraveling the Mystery Behind His Words

Have you ever found yourself struggling to understand what someone really meant when they said something? Communication can often be clouded with ambiguity, leaving us...



A Delicious Journey through Foodla Comida Wordbookslibros De Palabras

Welcome to the world of Foodla Comida Wordbookslibros De Palabras, where colorful illustrations and engaging words come together to create a delightful learning...